

The Company

Ralph Jordan became interested in woodworking after returning from his tour of duty in the South Pacific during WWII. Mr. Jordan attended the first woodworking class offered by Western Kentucky University. He

started making custom furniture and refinishing antiques in his basement in Auburn and shortly afterward opened his first shop at South Union in the old Blacksmith shop building. In 2015 Mr. Jordan and wife Claudia will be celebrating 65 years making fine handcrafted American solid wood furniture in cherry and walnut. The Colonial House name began in 1960 but Mr. Jordan is still the designer and to this day works daily in the woodworking shop. His son Larry and daughter Carolyn and 15 or so other craftspeople now make a full line of solid wood

2



furniture that has found its way to all 50 states. In 2001 Colonial House Furniture was featured in Southern Living Magazine as a "travel find" and was named by the magazine in 2002 in the top 100 Favorite Places to Shop, signifying its role as one of the best and most beloved stores, markets and shopping stops that Southern Living writers found during their travels that year. Only the finest materials and techniques are used. Beds, dressers, chests, dining tables, chairs, corner cupboards, sideboards and many other pieces are made from Appalachian Wild Cherry and American Black Walnut. All bed posts, table legs and columns are from solid pieces of wood, there are no laminates or veneers. The Colonial House still does hand-turnings and hand assembles each piece and also has a 16 step hand rubbed finish. If you are looking for true hand made American style furniture, then you need to look no further than the Colonial House in Auburn, Kentucky.

- Dovetailed Drawers with Finished Interiors
- Hand-Fitted Drawers and Doors
- Hardwood Table Slides and Pins
 All Surfaces Stained and Finished Throughout
- Bed Posts from 4" x 4" Solid Lumber
- Hand Rubbed Finish
- Custom Stain Colors Available

Solid Wood Construction

- Top Grades of Kiln Dried Lumber
- Appalachian Wild Cherry
- American Black Walnut
- Solid Brass Hardware
- True Raised Panel Doors
- Mortise and Tenon
- Dowel Pin Joints Throughout
- No Outsourcing or Imports
- We Make It All In Our Shop

Buy With Confidence From Colonial House Furniture

Frequently Asked Questions *Photos are of course not actual sizes.*

Cherry wood can be stained many colors. We offer color matching, but must have something to match

to, such as a drawer, finial, chair or table leaf.

Colors can vary somewhat from the photos. Some items are pictured in walnut and some are in cherry but all pieces are available in both woods.

All bed styles are available in Twin, Full, Queen, or King sizes. There are different choices on headboard styles. Headboards only are also available.

Most dining tables can be ordered in custom sizes. Width and length can be changed to suit your needs. Edges of tables can be square, bevel, or rounded.

Brass pulls are available on any piece for an extra charge. You may also provide your own hardware.

Any piece of furniture with a turned leg can have a hepplewhite leg (straight and tapered) and vice versa except on huntboards.

We do custom pieces sometimes so don't hesitate to ask BUT we don't always.

Large tables or Conference tables are available. We have made conference tables for universities, oil companies, lawyers, health clinics, and even Generals. We also have done custom work for the Berea Artisan Center in Berea, Kentucky and for several state parks.

Our showroom is open Monday-Saturday, 9 a.m. to 4:30 p.m. and at other times by appointment. Plant tours are also available by appointment on Tuesday, Wednesday or Thursday. Group tours are welcome.

We do ask for at least a 50% deposit on orders and a 50% deposit on custom orders. Deposits are nonrefundable after three days.

We offer blanket wrap deliveries in our trucks to many places within the Midwest. There is an extra charge for deliveries. Please ask a salesperson for these charges. Shipping by freight is available but will include a crating charge (we build wood crates) plus wrapping fees and freight charges.

> 270-542-4583 or 1-800-535-8133. E-mail colonial@logantele.com. www.colonialhousefurniture.com

We accept checks, cash, Visa and Mastercard.

Bedroom Furniture





3

Our Sleigh Beds have beautiful Hand turned rosettes, cherry decorative side rails, and floating raised panels. The stock is from 2 1/4" lumber.

450 Cannonball Bed **Rolling Pin Headboard** 56" tall posts

49" tall to top of headboard Available in twin, regular, queen or king size



were used to hold the ropes in old antique rope beds. Footboard bed rolls were originally used to roll your good spread on at night.

450 Cannonball Bed Haystack Headboard 49"

tall to top of headboard



650 Wheat Carved Bed

90" tall with brass bolt covers 53 " tall to top of headboard Available in regular, queen and king



5

600 Pencil Post Bed

84" tall posts Available in twin, regular, queen or king size



All our bedposts are made from 4"x 4" square solid stock cherry and walnut. We never use laminated posts.

270-542-4583

.....



336 Linkous Chest 30" tall, 52" wide, 18" deep



374 Night Stand 4 Drawer 30"tall, 25"wide, 16"deep



373 Night Stand 3 Drawer 28" tall, 28" wide, 19" deep



Bedroom Furniture 800 The Panel Bed 64" tall to the top of the headboard 32" tall to the top of footboard - 7



750 The Low Profile Sleigh Bed 48"tall to the top of the headboard 13" tall to the top of footboard



8

Brass Pulls and carved pulls are available on any piece for an extra charge. You may even provide your own decorative pulls.

320 Double Dresser with Bevel Edge

58" wide, 20" deep, 70" tall to top of mirror

0

C

0

0

0

C

300 Oval Mirror Dresser

48" wide, 22" deep, 70" tall to top of mirror

> **310 Wishbone Dresser** 40" wide, 19" deep, 68" tall to top of mirror



320 Double Dresser with Straight Front 58" wide, 20" deep, 70" tall to top of mirror



320 Double Dresser Column Front 58" wide, 22" deep, 70" tall to top of mirror





0

0



351 Lingerie Chest Bevel Edge Style 24" wide, 19" deep, 54" tall

330 Column Chest

42" wide, 22" deep, 44" tall





- 9

350 Lingerie Chest Straight Edge Style 24" wide, 19" deep, 54" tall



340 Wishbone Chest

4-Drawer Bevel Edge Style 40" wide, 19" deep, 44" tall

344 Wishbone Chest

4-Drawer Straight Front Style 40" wide, 19" deep, 44" tall





341 Wishbone Chest

3-Drawer Bevel Edge Style 40" wide, 19" deep, 36" tall

343 Wishbone Chest *3-Drawer Straight Front Style 40" wide, 19" deep, 36" tall*





120 Sugar Chest

32" wide, 20" deep, 30" tall



70 Night Stand with Hepplewhite Legs

335 Night Stand *3-Drawer with turned legs* 22" wide, 18" deep, 30" tall

18" wide x 18" deep or 22" wide x 18" deep Available in 24", 28" or 30" height



339 Night Stand *3-Drawer Straight Front* 24" wide, 18" deep, 30" tall

0

338 Night Stand *3-Drawer Bevel Edge* 24" wide, 18" deep, 30" tall



70 Night Stand **T** with Turned Legs

18" wide x 18" deep or 22" wide x 18" deep Available in 24", 28" or 30" height



12 Small Jewelry Box 8 1/2" deep, 11" wide, 14" tall

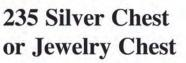


20 Smoking Stand 14" wide, 18" deep, 18" tall Available with hepplewhite legs

76 Wash Stand with Turned Legs

30" wide, 18" deep, 34" tall 14" tall inside the doors

C



- 11

30" wide, 18" deep, 30" tall Available with Pacific cloth lined drawers and with straight legs as shown on #76 was stand below. Also available with drawer inserts for jewelry chest





45 Ralph's Little Table

15" wide, 11" deep, 30", 24", 18" tall Can be cut to any height

75 Wash Stand

32" wide, 18" deep, 33" tall Available without towel racks and backsplash

76 Wash Stand with Straight Legs

30" wide, 18" deep, 34" tall 14" tall inside the doors



270-542-4583



3-Drawers 30" wide, 18" deep, 30" tall Also available with straight legs as shown below on #76 Wash Stand







2500 Armoire

1-Drawer 52" wide, 78" tall, 24" deep Inside Armoire available with hanging bar, adjustable shelves, drawer inserts, computer pull out shelves, or set up as an entertainment center. For examples see Diagrams 1-3.

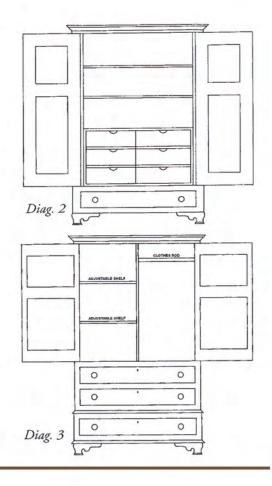
> **2502 Armoire** 2-Drawer 52" wide, 78" tall, 24" deep





2550 Armoire 3-Drawer 52" wide, 78" tall, 24" deep also available with pocket doors, see 3002 large entertaiment center for inside measurements





270-542-4583

- 13



2700 Pocket Door Entertainment Center Wall Unit with Drawers

88" wide, 24" deep, 78" tall Adjustable shelf behind door in drawer sections. Entertainment center section can be 52" wide (as shown left) or 38" wide as shown below. Also available with bookcases instead of drawer units.

2750 Pocket Door Entertaiment Center Wall Unit with Bookcases

96" wide, 24" deep, 78" tall Adjustable shelves in bookcases. Center entertainment unit can be either 38" wide as shown right or 52" wide as shown above. Available with drawer units instead of bookcases as shown above.





205B Press Hutch 84" tall, shelves in top 10" deep inside, 12" deep, 42" wide Glass or panel doors

Custom Inlaid Secretary with Glass Doors Special Carving and Inlaid with hardrock maple 44" wide, 22" deep, 82" tall Adjustable shelves in top



220 Mission Style Side Board 54" wide, 22" deep, 36" tall Available in 18" or 22" deep also available in 72" width



1250 Shaker Pie Safe 45" Wide, 16" deep, 40" tall



116 Serving Table with Shelf 30" tall, 15" or 18" deep, 42", 48" or 54" wide



270-542-4583

Dining Room Furniture

251 Rectangular Extension Table

16

48" x 54" without leaves 2 or 3 - 24" leaves Overall length with 2-24" leaves, 102" Overall length with 3-24" leaves, 126" This table can be made larger or smaller.





250 Oval Extension Table

48" x 54" without leaves 2 or 3 - 24" leaves Overall length with 2-24" leaves, 102" Overall length with 3-24" leaves, 126" **This table can be made larger or smaller.**

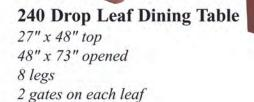
255 Oval Extension Table with Fancy Apron

48" x 54" 2 or 3 - 24" leaves Overall length with 2-24" leaves, 102" Overall length with 3-24" leaves, 126" This table can be made larger or smaller. Shown above without leaves. Shown to the right with 2-24" leaves.



270 Round Pedestal Table

42", 48" or 54" diameter solid top Available with 2-12" leaves This table can be made larger or smaller.





260 Trestle Table 36" x 72" All material is 1-1/2" thick This table can be made any size, for instance, as a conference table. Other style conference or boardroom tables are available for custom orders.

-17

245 Harvest Table 22" wide with 9" drop leaves 48", 72" or 96" long This table can be made in different lengths, and can be made with Hepplewhite legs as shown on the left and turned legs as shown on the right.



270-542-4583



270-542-4583

Talihina Talihin



280 Vase Back Side Chair 38" tall, 18" wide



285 Fiddle Back Side Chair 32" tall, 18" wide

286 Fiddle Back Host Chair 32" tall, 21" wide



290 Short Roll Back Side Chair *32" tall, 18" wide*



291 Roll Back Side Chair 5 Slat *36" tall, 18" wide*



291 Roll Back Side Chair 2 Slat *36" tall, 18" wide*

270-542-4583

-19



225 Large Column Sideboard 72" wide, 22" deep, 44" tall Available with rail as shown below on # 220 Sideboard, 50"tall

220 Column Sideboard

54" wide, 22" deep, 42" tall to top of rail Available in 18" or 22" deep Available without rail as shown above on # 225 Large Column Sideboard, 36"tall

200 Corner Cabinet

20-

84" tall, 29" or 32" Corner space deep, Shown here with glass doors Available with brass pull or wood knob on drawer





Corner Cabinet 37" tall, 29" or 32" Corner Space Also available with glass doors





also available with raised panel doors

210 China Cupboard 78" tall, 54" wide, 22" deep. Plate grooves on shelves behind glass doors. Also available 18" deep.





205 Jackson Press 42" wide, 50" tall, 22" deep Available without rail, 44" tall

230 Tea Cart 18" x 30" top, 30" tall Available with 10" square or curved leaves



215 Hunt Board 48" wide, 22" deep, 42" tall Available with 3 drawers, 72" long

218 Mrs. Major's

54" wide, 18" deep, 36" tall

Hunt Board

0

0

21



1175B Mr. Allen's Jelly Cabinet 30" wide, 42" tall, 15" deep

105 Game Table

34" x 34" top Available with Hepplewhite legs.





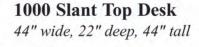


Living Room Furniture



22

1500 Slant Top Secretary with Panel Doors 44" wide, 22" deep, 82" tall Adjustable shelves in top







1500 Slant Top Secretary with Glass Doors 44" wide, 22" deep, 82" tall Adjustable shelves in top



400 Office Desk 60" wide, 30" deep, 30" tall One file drawer Can be made for computer with drop down front drawer for keyboard pullout.



Interna Station

1200 Plantation Desk 36" wide, 60" tall Slanted leather writing surface



1175 Book Case 52" wide, 14" deep, 78" tall With 4 adjustable shelves



1175 Book Case *39" wide, 78" tall*



23

1175 Book Case With Doors 40" wide, 14" deep, 78" tall

1150 Curio Cabinet

32" wide, 16" deep, 77" tall With 4 shelves, light in top, mirror in back, glass doors, glass sides and glass shelves.





110 Console Table 17" deep x 32" wide, 30" tall with top down, 47" with top up

1100 Gun Case 32" wide, 16" deep, 77" tall for up to 50" tall guns Available for 8 or 10 guns



24 -

175 Base Coffee Table

40" or 52" wide, 27" deep, 16" tall



60 End Table 2 Drawer 18" x 22" top, 28" tall, 9" square leaves



150 Coffee Table with Drop Leaves 18" x 36" top, 18" tall 9" square or curved leaves

151 Coffee Table with Drop Leaves 24" x 36" top, 18" tall 9" square or curved leaves



40 Base End Table 3 Drawer 18" wide, 24" deep, 25" tall



80 Butler's Tray Table 32" x 43" top, 18" tall with leaves down 24" x 36" top, 23" tall with leaves up



270-542-4583

175B Base Display Coffee Table 40" or 52" wide, 27" deep, 16" tall

50 End Table

1 Drawer 18" x 26" top, 24" or 27" tall, 9" square or curved leaves **9 Square Stool** Straight leg or Turned leg 15" wide, 9" tall, 15" deep



35 Ladder Stool 18" wide, 15" deep, 18" tall Hand-tied Rush Seat



15 Foot Stool * 17" wide, 13" deep, 14" tall

16 Foot Stool 17" wide, 13" deep, 18" tall



100 Fern Stand Table 14" diameter top, 42" tall Also available in 30", 33" or 36" height Fabrics may not be available as shown



25

5 Cricket Stool 15" wide, 11" deep, 9" tall





270-542-4583

26.

Custom Pieces are available from Colonial House. Please bring any special request to our attention.



Ralph Jordan (founder) 60 plus years of woodworking



Special inlaying and carving available







3600 Computer Armiore

Entertainment Center converted

An example of a Small

to a Computer Center

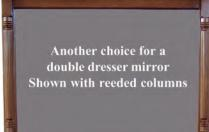
Larry Jordan 30 plus years of woodworking



An example of reeding



An example of a Large Armoire custom made for a China Cabinet 78" tall x 24" deep x 52" wide





5000 6' Glass Armoire with Glass shelves, lights & mirror in back 52" or 72" wide x 78" tall x 24" deep





From Nashville

Take I-65 North to the Franklin, KY exit. Take 31W North to Highway 73 North. Take Highway 73 North to Highway 68. Take Highway 68 West into Auburn.

From Paducah

Take I-24 South to Hwy 68, the Cadiz/Hopkinsville exit. Travel East on Highway 68 through Hopkinsville, Elkton, Russellville to Auburn.

From Clarksville

Take Highway 79 North to Russellville, then take Highway 68 East to Auburn.

From Henderson

Take Highway 41 (Pennyrile Parkway) South to Hopkinsville. Take Highway 68 exit. Travel East on Highway 68 through Elkton and Russellville 10 miles to Auburn.

From Clarksville

Take Highway 79 North to Russellville, then take Highway 68 East to Auburn.

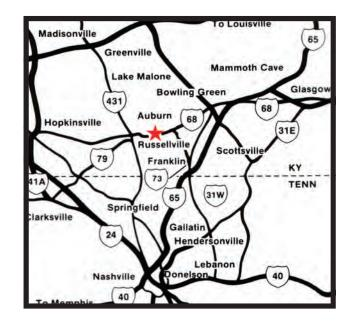
From Owensboro

Take Natcher Parkway to Bowling Green, then take Highway 68 West 14 miles to Auburn.

From Louisville

Take I-65 South to Bowling Green, then take Natcher Parkway to Highway 68 West to Auburn.







Colonial House Furniture Manufacturing

Manufacturing and Sales Showroom Hours: Monday - Saturday 9am - 4:30pm www.colonialhousefurniture.com



Show Room Location 108 Quarry Rd. Manufacturing Location Crafted with Pride 390 East Main St..



P.O. Box 65 Auburn, Kentucky 42206 270-542-4583 E-Mail: colonial@logantele.com